

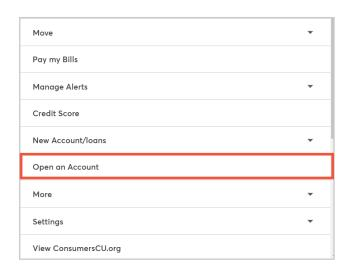
## **Create a New Account - Mobile**

1. Log in to Online Banking.

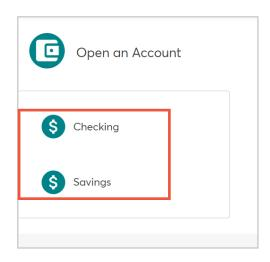
2. On the bottom of your screen, select, **Menu**.



**3.** From the menu, select, **Open an Account.** 



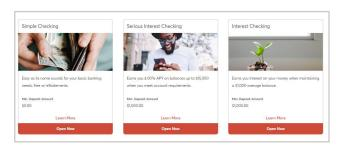
**4.** Select the type of account you would like to open.

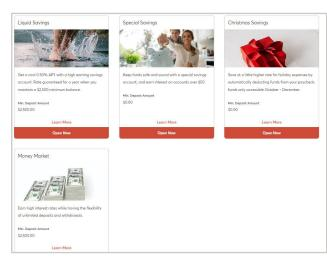




## **Create a New Account - Mobile (continued)**

Options for checking or savings sub-types will appear. Click **Learn More** to see product details or **Open Now** when you're ready.





Page 2 Federally insured by NCUA